



elegantly designed worktops



contents

I imeless kitchen worktops	1
Specifying your design	(
Woods	13
Stones	25
Abstracts	35
Solid colours	5
Enhance with your splashback	53
Feature splashbacks	55
Complement with styling	63
Sizes and edge profiles	67
Why Axiom®?	69
Size and availability	7

elegantly designed worktops

achieve original

Axiom® by Formica Group's distinctive designs, extended patterns and perfect edging are inspired by natural and abstract materials, encompassing:

- 10 curated palettes
- 50 designer worktops
- 18 feature splashbacks









timeless kitchen worktops

The importance of our kitchen grows stronger by the day. Dining rooms are reducing in our priorities. Instead, the focus falls on large, shared spaces, on kitchen islands that bring households together, and on vibrant, bustling kitchens where everyone feels comfortable.

With Axiom®, the heart of your home will not just look exceptional, the striking design will be the true centre of family life. Thanks to the high performance and durability of the collection, your kitchen will be ready for whatever life throws at it.

Whatever your taste, there's a worktop waiting to be discovered. Enjoy a blocked wood finish, ideal for farmhouse and traditional kitchens. Consider a 22 mm marble design to put the finishing touches on your contemporary environment. Or revel in the premium feel of our abstract designs, bringing natural artistic elements into a refined and relaxed kitchen space. The result is a breathtaking collection of premium kitchen worktops assembled by the industry's leading design specialists.

The full range has been designed to ensure each palette is perfectly matched with either a 22 mm or 38 mm thickness, as well as an elegant square edge or curved profile.

Bring your vision to life with Axiom.

specifying your design

begin with your worktop



Design

The Axiom® Collection features 50 stunning worktops from rustic woods to contemporary stones each palette features a range of designs to suit any kitchen.



Thickness and edges

We have chosen the best edge and thickness to suit the design, giving the most appropriate and realistic aesthetic to each worktop.



Texture

From the matte finish to the real-touch feel of our stunning woodgrains, our design experts' understanding of texture - and its interplay with light - have ensured designs and textures work together to deliver stunning hearty across the full Axiom Collection.





woods

blocked & planked rustic features simple grains

Whether you're creating a light, bright kitchen or an atmospheric sanctuary based on a darker palette, the natural beauty of our stunning woods range will complement your space perfectly.

Our classic blocked and planked woods offer subtle, calming effects, with a matching thickness to complete the look.

An expertly curated selection of rustic woods provides supreme flexibility for those looking for the ultimate in authenticity. Or enjoy the eye-catching appeal of our simple grains, where oaks and other traditional woods are available in a range of tones.



woods: blocked & planked







woods: rustic features







woods: simple grains









stones


contemporary classic

Feel the cool drama of the Axiom® contemporary stones. Marbles and slates deliver a modern show-stopping moment for kitchens of any size, available in a square edge and 22 mm or 38 mm thickness, depending on the design.

If a traditional design is more your style, six classic stones offer spectacular detail with 38 mm thickness and curved edges.



stones: contemporary












stones: classic







abstracts

platinum series engineered patterns concrete

With inspiration from nature, the platinum series and patterned designs create a look that is unique, delivering the 'wow' factor for your kitchen.

Alternatively, consider our engineered or concrete designs. There's inspiration for everyone. It's the simple way to create a statement piece that leaves you delighted every time you enter your kitchen.



abstracts: platinum series



Decors shown within circles and on facing page are representative of actual size.

The rectangular scans are representative of a typical worktop cut from a larger sheet, design may vary slightly based on section of the sheet used.


Paloma White Matte 58

38 mm Axis

abstracts: engineered








abstracts: patterns










abstracts: concrete









solid colours

Crisp White Gloss 38 mm Linea	
Crisp White Essence 22 mm Square Edge	
Fog Essence 22 mm Square Edge	



enhance with your splashback



Matching splashbacks

Every Axiom® worktop is available with a matching splashback and upstand, ensuring you can create a continuous feeling throughout your kitchen.



Feature splashbacks

To create a true statement, style your kitchen with a feature splashback to add either a classic colour from our heritage inspired palette, or a contemporary eye-catching pattern.



Heights

Why not mix and match to create a stunning personalised design

Pick between a 100 mm high upstand, and 600 mm or 1210 mm splashback to customise you kitchen design

feature splashbacks

solid colours metal frosted patterns


Install a true talking point with a striking Axiom® feature splashback. Choose from our trend led colours or shimmer in spectacular fashion with frosted and metal designs. For an enduring appeal consider a herringbone or terrazzo inspired pattern that will take centre stage.



solid colours

Night Forest Essence


Blush Essence	
Henna Essence	
Green Slate Essence	
Fir Essence	







frosted







patterns



complement with styling



Nina Pailey

Formica Group - UK Design Manager

When it comes to designing your kitchen, you'll usually know what type of style you want – whether that be modern and contemporary or classic and elegant.

The units are the main covering in any kitchen, so start the design process by deciding what look you want for the fronts of your cupboards and drawers. Typically, most opt for a solid colour or wood effect. For longevity, a neutral product can be used such as a grey, white or beige colour. Even subtle greyed-off hues of blue and green work well. These will then combine and complement the other elements of the kitchen.

Choosing a worktop comes next, and you'll want something that works perfectly with the units. Our Axiom® Collection offers a variety of material looks and finishes, so you're bound to find what you're looking for.

Colour and patterns are quick, accessible ways to put personality in to your kitchen. There's no better way to do this than with a splashback. It covers a large part of the wall surface, so can have a dramatic impact on the kitchen's overall look. A solid colour can have a similar aesthetic to a painted wall, but with easy-to-clean properties. The splashback colour palette means you can use the sophisticated and elegant hues of dusky pinks, blues and greens. If you want to add pattern and personality, consider terrazzo effects and geometric herringbone finishes.

The abstract worktop palette in Axiom allows you to use products with a natural aesthetic that are actually art-worked designs, such as Layered Sand and Painted Marbles.

The kitchen is now the hub of the home and a multifunctional space for working, playing, dining and relaxing. Consider these elements when designing the space and decide which colour and material looks will work best.

It's also important to think practically about your choices of material, while still creating a room you love being in.

Add design features such as open shelves to show off your crockery and some of your most loved greenery, and make sure there is ample storage space to hide food, pots and pans.

Simple touches of colour from your kitchen accessories, such as your kettle and toaster, can provide bold statements and stunning finishing touches.

colours Make the most of your space with complementary colours across worktops, units and walls. Consider adding a personal touch with splashes of bold colours in accessories and furniture to really create the atmosphere you want. lighting Flood your kitchen with natural light, then harness ceiling and under-cupboard lighting for the finishing touches. With careful planning, you'll enjoy both a practical environment for cooking and a moody, atmospheric retreat for wine and chatter.



3

sizes & edge profiles

We have matched the thickness, square and curved edge profiles, and texture to each design to create the optimum worktop collection.

Square edge (1 & 2)

This design gives a slick and contemporary look to wood and abstract worktops

Curved edge (3 & 4)

Axis (3

This tight 3 mm curved edge provides a modern slab look for wood, stone and engineered worktops

Linea (4)

This classic 6 mm curved edge enhances stone, wood and platinum series worktops.

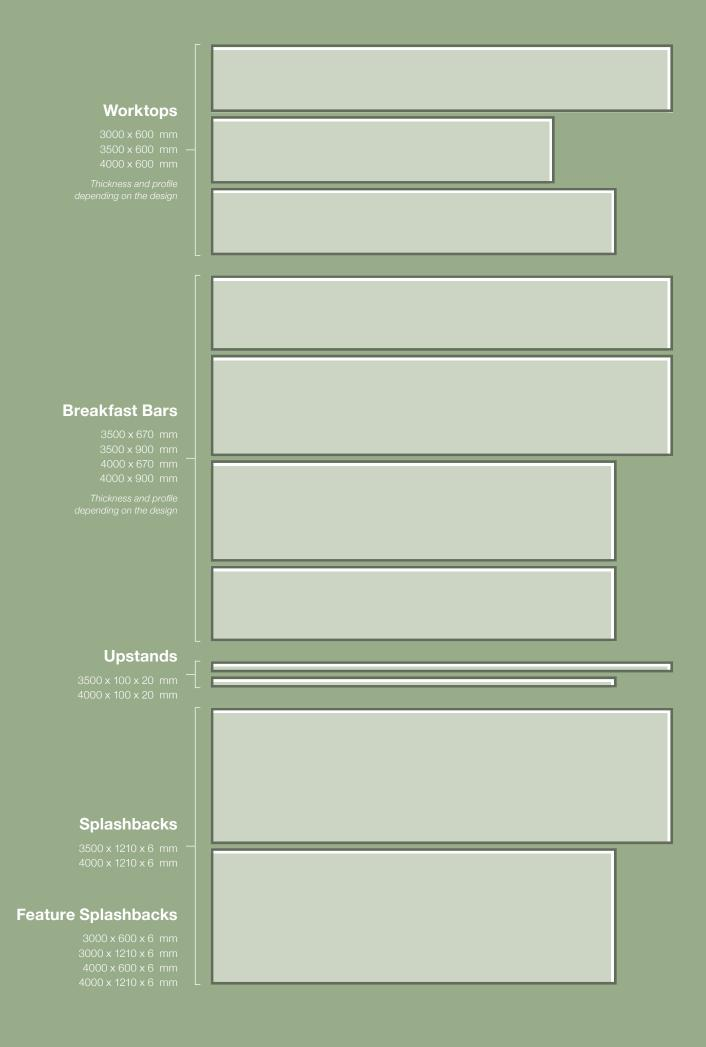
Thicknesses

Like the worktop edges, each design has been matched with the ideal thickness to help create a chunky wood design or delicate marble slab.

Worktops are available in 22 mm (1) or 38 mm (2.3 & 4), depending on the design.

Sizes

Offering ultimate flexibility, the Axiom® Collection is available as worktops and breakfast pars with matching splashbacks and upstands.



why axiom?

The full Axiom® Collection does more than just look good, it combines beautifu design with superb functionality.



Durable



Water resistant surface



Stain resistant surface



Ultra hygienic



Easy to clean



Simple installation



Design led



Perfectly matched thickness and edge:



Premium textures



size & avail	abili [.]	ty				\	Vorktop			Breakf	ast Bar		Ups	tand	Splas	hback
worktops ar	nd br	eakfo	ast bo	ars		3500 x 600 mm	3000 x 600 mm	4000 x 600 mm	3500 x 670 mm	3500 x 900 mm	4000 x 670 mm	4000 x 900 mm	3500 x 100 mm	4000 x 100 mm	3500 x 1210 mm	4000 x 1210 mm
Decor	Code	Finish	Profile	Thickness	Palette	35	30	40	35	35	40	40	35	40	35	40
Authentic Formwood	PP7676	Scovato	Square	22 mm	Woods	•	-	-	•	•	-	-	•	-	•	-
Avalon Granite Black	PP6967	Matte 58	Axis	38 mm	Stones	-	•	•	-	-	•	•	-	•	-	•
Beached Wood	PP8367	Timber	Square	38 mm	Woods	-	•	•	-	-	•	•	-	•	-	•
Black Painted Marble	PP5015	Satin NDF	Square	22 mm	Abstracts	•	-	-	•	•	-	-	•	-	•	-
Black Storm	PP6357	Gloss	Linea	38 mm	Stones	•	-	-	•	•	-	-	•	-	•	-
British Block	PP5932	Essence	Square	38 mm	Woods	-	•	•	-	-	•	•	-	•	-	•
Brushed Concrete	PP6275	Matte 58	Axis	38 mm	Abstracts	-	•	•	-	-	•	•	-	•	-	•
Butterum Granite	PP7732	Etchings	Axis	38 mm	Stones	•	-	-	•	•	-	-	•	-	•	-
Charred Timber	PP5931	Essence	Square	38 mm	Woods	-	•	•	-	-	•	•	-	•	-	•
Citrine	PP6282	Lustre	Axis	38 mm	Stones	•	-	-	•	•	-	-	•	-	•	-
Classic Crystal Granite	PP9284	Etchings	Axis	38 mm	Stones	•	-	-	•	•	-	-	•	-	•	-
Crisp White	PP6340	Gloss	Linea	38 mm	Solid Colours	•	-	-	•	•	-	-	•	-	•	-
Crisp White	PP6340	Essence	Square	22 mm	Solid Colours	-	•	•	-	-	•	•	-	•	-	•
Danish Block	PP5933	Essence	Square	38 mm	Woods	-	•	•	-	-	•	•	-	•	-	•
Elemental Concrete	PP8830	Scovato	Square	22 mm	Abstracts	•	-	-	•	•	-	-	•	-	•	-
Elemental Corten	PP8832	Scovato	Square	22 mm	Abstracts	•	-	-	•	•	-	-	•	-	•	-
Fog	PP7961	Essence	Square	22 mm	Solid Colours	-	•	•	-	-	•	•	-	•	-	•
Fresco Oak	PP8370	Timber	Square	38 mm	Woods	-	•	•	-	-	•	•	-	•	-	•
Imperial White	PP6281	Lustre	Square	22 mm	Stones	•	-	-	•	•	-	-	•	-	•	-
Kirkby Slate	PP8373	Mortar	Square	22 mm	Stones	-	•	•	-	-	•	•	-	•	-	•
Layered Sand	PP9511	Essence	Square	22 mm	Abstracts	-	•	•	-	-	•	•	-	•	-	•
Lido Oak	PP8374	Timber	Square	38 mm	Woods	-	•	•	-	-	•	•	-	•	-	•
Lulworth Flint	PP5936	Essence	Square	22 mm	Abstracts	-	•	•	-	-	•	•	-	•	-	•
Marfil Pomice	PP7673	Satin NDF	Square	22 mm	Stones	•	-	-	•	•	-	-	•	-	•	-
Nebbia Oak	PP8376	Timber	Square	38 mm	Woods	-	•	•	-	-	•	•	-	•	-	•
Nero Marquina	PP7403	Satin NDF	Axis	38 mm	Stones	•	-	-	•	•	-	-	•	-	•	-

						,	Worktop		Breakfast Bar			Upstand		Splas	hback	
						3500 x 600 mm	3000 x 600 mm	4000 x 600 mm	3500 x 670 mm	3500 x 900 mm	4000 x 670 mm	4000 x 900 mm	3500 x 100 mm	4000 x 100 mm	3500 x 1210 mm	4000 x 1210 mm
Decor	Code	Finish	Profile	Thickness		ñ			ri ri	ri ri			ri ri		ri ri	
Newcastle Oak	PP7671	Lumber	Axis	38 mm	Woods	-	•	•	-	-	•	•	-	•	-	•
Padua Oak	PP6278	Lumber	Axis	38 mm	Woods	-	•	•	-	-	•	•	-	•	-	•
Pale Maple	PP7672	Woodland	Axis	38 mm	Woods	-	•	•	-	-	•	•	-	•	-	•
Paloma Black	PP6364	Matte 58	Axis	38 mm	Abstracts	-	•	•	-	-	•	•	-	•	-	•
Paloma Cream	PP6368	Matte 58	Axis	38 mm	Abstracts	-	•	•	-	-	•	•	-	•	-	•
Paloma Dark Grey	PP6366	Matte 58	Axis	38 mm	Abstracts	-	•	•	-	-	•	•	-	•	-	•
Paloma Light Grey	PP6367	Matte 58	Axis	38 mm	Abstracts	-	•	•	-	-	•	•	-	•	-	•
Paloma White	PP6365	Matte 58	Axis	38 mm	Abstracts	-	•	•	-	-	•	•	-	•	-	•
Platinum Black	PP7682	Platinum Etchings	Linea	38 mm	Abstracts	•	-	-	•	•	-	-	•	-	•	-
Platinum Cloud	PP7677	Platinum Etchings	Linea	38 mm	Abstracts	•	-	-	•	•	-	-	•	-	•	-
Platinum Cyclone	PP7678	Platinum Etchings	Linea	38 mm	Abstracts	•	-	-	•	•	-	-	•	-	•	-
Platinum Graphite	PP7681	Platinum Etchings	Linea	38 mm	Abstracts	•	-	-	•	•	-	-	•	-	•	-
Platinum Tornado	PP7679	Platinum Etchings	Linea	38 mm	Abstracts	•	-	-	•	•	-	-	•	-	•	-
Platinum White	PP7680	Platinum Etchings	Linea	38 mm	Abstracts	•	-	-	•	•	-	-	•	-	•	-
Purbeck Flint	PP5935	Essence	Square	22 mm	Abstracts	-	•	•	-	-	•	•	-	•	-	•
Ravine Wood	PP8379	Lumber	Square	38 mm	Woods	-	•	•	-	-	•	•	-	•	-	•
Shadow Dancette	PP5930	Essence	Square	38 mm	Abstracts	-	•	•	-	-	•	•	-	•	-	•
Shadow Oak	PP6695	Puregrain	Axis	38 mm	Woods	•	-	-	•	•	-	-	•	-	•	-
Sierra Carnico	PP8380	Essence	Square	22 mm	Stones	-	•	•	-	-	•	•	-	•	-	•
Thai Beamwood	PP7670	Puregrain	Axis	38 mm	Woods	•	-	-	•	•	-	-	•	-	•	-
Veneto Marble	PP7674	Satin NDF	Square	22 mm	Stones	•	-	-	•	•	-	-	•	-	•	-
Walnut Butcher Block	PP0911	Woodland	Axis	38 mm	Woods	-	•	•	-	-	•	•	-	•	-	•
White Painted Marble	PP5014	Satin NDF	Square	22 mm	Abstracts	•	-	-	•	•	-	-	•	-	•	-
Wide Planked Walnut	PP9479	Woodland	Square	38 mm	Woods	-	•	•	-	-	•	•	-	•	-	•

Actual product lengths vary slightly from those shown in the table. In order to simplify the availability table for ease of customer use, the above length measurements have been rounded down. This is in order to align lengths between Axis, Linea and square edge products, as the later has factory finished edging applied which reduces the product length slightly.


The accurate measurements are as follows:
Axis and Linea products, upstands and splasbacks: 4000 mm is actually 4100 mm, 3500 mm is 3600 mm, and 3000 mm is 3050 mm (splashbacks 3030 mm).
Square edged products: 4000 mm is 4070 mm, 3500 mm is 3570 mm and 3000 mm is 3020 mm.

size & availabilit		Splas	hback				
feature splashba		Finish	Palette	3000 x 600 mm	3000 x 1210 mm	4000 x 600 mm	4000 x 1210 mm
Blush	PP8238	Essence	Solid Colours	-	-	•	•
Brushed Aluminium	PP8951	Metallic	Metal	•	•	-	-
Chalk Black	PP6341	Softmat	Solid Colours	•	•	-	-
Deep Sea	PP5521	Essence	Solid Colours	-	-	•	•
Diamond Black	PP2253	Gloss	Solid Colours	•	•	-	-
Fir	PP8237	Essence	Solid Colours	-	-	•	•
Frosted Jade	PP6353	Gloss	Frosted	•	•	-	-
Frosted Silver	PP6354	Gloss	Frosted	•	•	-	-
Graphite Oak Herringbone	PP5938	Matte 58	Patterns	-	-	•	•
Green Slate	PP8793	Essence	Solid Colours	-	-	•	•
Grey Chip	PP8372	Satin NDF	Patterns	•	•	-	-
Henna	PP8239	Essence	Solid Colours	-	-	•	•
Mercury Oak Herringbone	PP5937	Matte 58	Patterns	-	-	•	•
Molten Bronze	PP5934	Essence	Patterns	-	-	•	•
Night Forest	PP8244	Essence	Solid Colours	-	-	•	•
Night Sea	PP8242	Essence	Solid Colours	-	-	•	•
Spectra Chip	PP8381	Satin NDF	Patterns	•	•	-	-
White Chip	PP8382	Satin NDF	Patterns	•	•	-	-

Actual product lengths vary slightly from those shown in the table. In order to simplify the availability table for ease of customer use, the above length measurements have been rounded down.

The accurate measurements are as follows: 4000 mm is actually 4100 mm and 3000 mm is 3030 mm.





10 year guarantee of quality

Formica Group warrants to the buyer of a Formica worktop, splashback or upstand that for a period of ten (10) years after installation, it will be reasonably free of defects in materials and workmanship and conform to published data sheets and specifications.

In the event that a product fails to conform to this limited warranty, Formica shall, at its sole option and discretion, either repair or replace such product.

Exclusions. This limited warranty does not cover any damages attributed to causes unrelated to Formica's manufacturing process, including but not limited to incorrect, faulty or improper handling and/or installation, damages caused by unreasonable use, misuse, physical abuse, accidental damage, normal wear and tear, exposure to corrosive elements in the atmosphere, mildew, or the use of harmful cleaning compounds.

Please refer to our Axiom® installation and maintenance guides on formica.com for a full list of guidelines, warranties and exclusions.

Please Note:

- The guarantee becomes void once the curved post-formed edge has been cut off
- Due to the inherent properties of gloss, platinum etchings, metallic splashbacks and gloss splashbacks and upstands extreme care should be taken on installation to avoid scratching. Formica Group cannot accept any responsibility for the surface performance of these products if the owner/user fails to follow the installation and care guidelines
- Please consult the installation guide prior to installation

The installation and maintenance guide has been developed for guidance only. Formica Group cannot accept responsibility for the final fitting of your worktop. Colour and surface finish should be checked before installation. Formica Group will not accept any claims for re-fitting costs resulting from mis-matched surface colour or finish. To ensure that your laminate worktop remains in excellent condition, it is essential that all exposed edges of the chipboard are sealed with a silicone sealant or contact adhesive. For a sink cut-out, the exposed raw chipboard should be treated with a water seal or varnish. In addition to this, we would also recommend the use of a purpose made gasket, often supplied with the sink or silicone sealant applied to the perimeter of the sink prior to installation. The hob cut-outs can be protected in the same way but it is also advisable to cover the exposed edges and the edge of the laminate with aluminium foil, to prevent the heat affecting the cut-out.















0191 622 0101 residential@formica.com

formica.com