DUROPAL

38mm POSTFORMED LAMINATE WORKTOPS, SPLASHBACKS & UPSTANDS


Quadra & Cubix design collection

Duropal worktops are the perfect alternative to acrylic based, granite and stone worktops at a fraction of the price.

61 exciting decors – 49 in the popular Quadra profile and 12 in the unique Cubix profile.

Profiles





Surface textures

XTreme Matt

XTreme Matt has a convincingly impressive look with a previously unknown, enormous colour transparency and depth – and a pleasantly warm, velvety soft touch.

Enhanced Semi Matt

This surface is distinguished by its pleasantly natural feel.

Enhanced High Gloss

A fashionable yet enhanced performance gloss finish designed to both complement the effect of the decor and provide improved abrasion resistance.

Fine Grain

A fine texture and evokes an association with ceramics and stoneware. Wood becomes tangible, gets a softer feel and a natural impression.

Top Face

Universally applicable neutral and ideal surface. Top Face is classic for worktops as this surface is particulary resistant to fingerprints.

Top Velve

Elegantly matt, smooth and fine structure, sensitive design. Recommended for horizontal and vertical applications.

Crisp Granite

A surface texture especially suitable for stone reproduction decors whilst offering both the feel and optical effect of a natural stone surface.

Montana

Generous, deep wood structure particularly suited to expressive hardwoods and softwoods.

Stucotex


The craftsmanship of the material is emphasised by the matt, rough feel caused by a subtle brush stroke, which gains depth by the glossiness.

Natural Wood

Naturalness and precision characterise this delicate wood structure.

Rustic Wood

Looks and feels like brushed wood with a gloss-matt effect.



Natural Coppice Oak worksurface



W = Worktop S = Splashback U = Upstand

38mm POSTFORMED LAMINATE WORKTOPS, SPLASHBACKS & UPSTANDS

Glacial Storm (Enhanced Semi Matt)

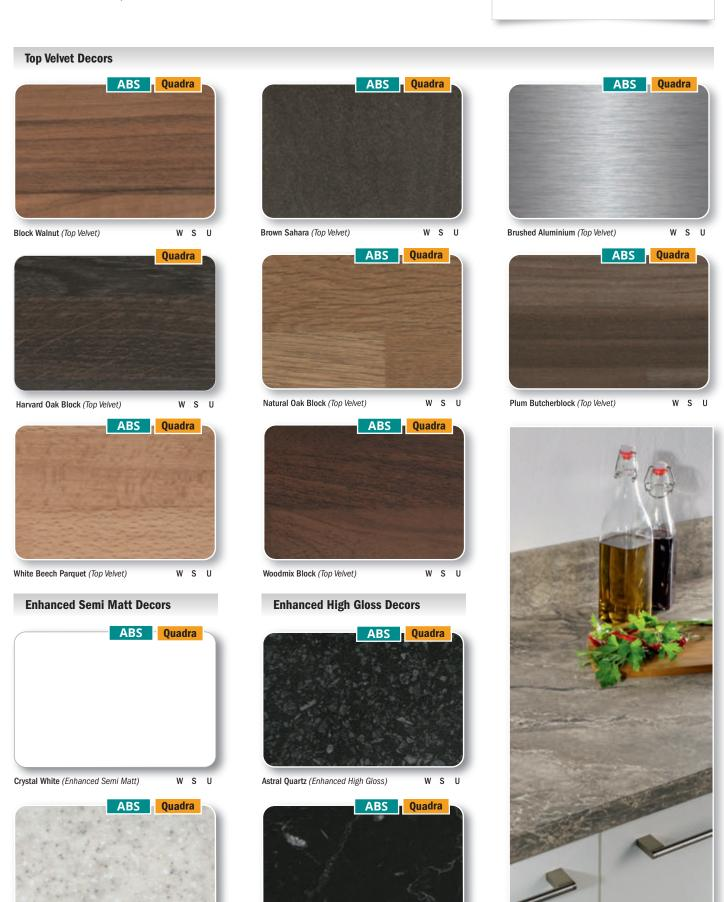
w s



Breccia Paradiso worksurface and upstand


W S

Roma Marble (Enhanced High Gloss)






38mm POSTFORMED LAMINATE WORKTOPS, SPLASHBACKS & UPSTANDS



POSTFORMED LAMINATE TO

38mm POSTFORMED LAMINATE WORKTOPS, SPLASHBACKS & UPSTANDS





Nero Portoro worksurface and upstand



38mm POSTFORMED LAMINATE WORKTOPS, SPLASHBACKS & UPSTANDS

W = Worktop S = Splashback U = Upstand

